



EXCELLENT PERFORMANCE AND MAXIMUM PRECISION



THE MARKET EXPECTS

a change in manufacturing processes that enables companies to accept the largest possible number of orders. This is coupled with the need to maintain high quality standards and customisation of products with quick and defined delivery times, as well as responding to the needs of highly creative designers.

BIESSE RESPONDS

with **technological solutions** that enhance and support technical expertise as well as process and material knowledge. **Jade 300** is the range of automatic single-sided edgebanding machines designed for artisan craftsmen who want to improve and automate production, or for industry sectors manufacturing made-to-measure products.



JADE 300

WATCH THE VIDEO

- **BUILT ACCORDING TO THE SPECIFIC PRODUCTION REQUIREMENTS**
- SOLID, STURDY CONSTRUCTION FOR MAXIMUM PRECISION
- * EXCELLENT PERFORMANCE
- CARE AND ATTENTION TO DETAIL

BUILT ACCORDING TO THE SPECIFIC MACHINING NEEDS

Biesse's Jade edgebanders are compact, robust machines built according to specific machining requirements. This makes it an ideal solution for small and medium sized companies.

JADE 340 Available configuration



Pre-milling Unit



Gluing Unit



End Trimming Unit



Fine Trimming Unit



Corner Rounding Unit



Edge Scraper Unit



Glue Scraper



Buffing Unit



Hot Air Blower (optional)



The new cabin design makes the machine perfectly ergonomic, for increased ease and comfort for the operator both during machining and maintenance operations, with ample room to manoeuvre.

JADE 325 Available configuration



Gluing Unit



End Trimming Unit



Fine Trimming Unit



Edge Scraper Unit



Glue Scraper




Buffing Unit



MAXIMUM PRECISION

The Jade 300 is distinguished by its solid, robust build, for accurate and reliable machining even at high speeds of up to 18 m/min.





/

The Pre-milling Unit is equipped with two automatic-intervention motors, to ensure a perfect finish.

The Autoset device for the Pre-milling unit ensures the automatic centering of the tool in relation to the panel, thereby improving quality whilst reducing set-up times.



/

The Gluing Unit, with automatic application of edging in rolls from 0,4 to 3 mm, and strips up to 12 mm, also features automatic strip feeding.

Operators can control the temperature differential between the glue pot and glue application roller, so optimum gluing results can be achieved easily. An automatic device prevents the glue from overheating when the machine is not in use. Maintenance is quick and easy thanks to an internal Teflon layer. The working units are fixed onto the base and provide greater stability and solidity while machining, and vibrations are discharged into the ground, thus avoiding any imperfections in the finished panel.



The Fine trimming unit trims the top and bottom of the edges with 2 high-frequency motors and vertical/horizontal rotating disc copiers.

Reliability and cutting precision thanks to the Edge-Trimming Unit, eliminating excess at each end of the panel. The automatic blade tilt system (as standard) allows operators to manage and control the entire unit.



EXCLUSIVE TECHNOLOGY

Biesse directly designs and manufactures all high-tech components for its machinery.

Standard and exclusive on all Biesse edgebanding machines is the Rotax range of electrospindles, which is the same technology used on top range edgebanders and CNC machining centres, guaranteeing optimum power, compact size as well as extremely high quality finishing standards. Designed and manufactured by HSD the world leader in this technology, Rotax electrospindles represent the ultimate in engineering excellence.



EXCELLENT PERFORMANCE

Superb product quality and reduced machining times, thanks to technological solutions created for the specific day-to-day work.







The Edge Scraper eliminates the chatter marks and provides the perfect finish on the top and bottom of the edges.

PERFECT FINISHING

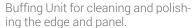


Technological solutions designed for a perfect finish, for all machining operations.



The Glue Scraper removes excess glue from the top and bottom of the panel, and is the only model on the market fitted with 4 pneumatic cylinders for a top quality finish.







Hot air blower for reactivating the colour of the edges (optional unit).

EASY-TO-USE TECHNOLOGY

Instant, easy programming for all users, thanks to the intuitive control panel.





View and manage glue temperatures on the roll and in the glue pot.

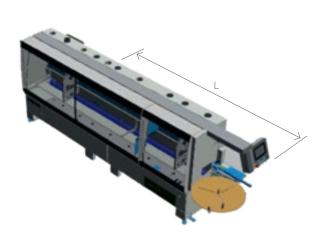


Care and attention to detail

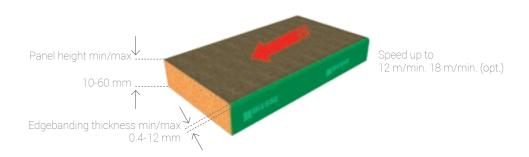
The dedicated suction system on each working unit ensures optimum cleaning during machining operations, and reduces the need for additional maintenance.



TECHNICAL SPECIFICATIONS



		L
Jade 325	inch	144.88
Jade 340	inch	203.14
Panel height	inch	0.39-2.36
Height of material to be edgebanded	inch	0.55-2.51
Thickness of material to edgebanded in rolls/strips	inch	0.01-0.47
Panel Overhang	inch	0.98
Minimum panel length	inch	5.51
Minimum panel width (with 140 mm length)	inch	3.34
Minimum panel width (with 250 mm length)	inch	1.96
Advance speed	ft/min.	up to 39 - 59 (opt.)
Dust extraction system for each working unit 1 nozzle dia.	inch	3.93
Pneumatic connection	Bar	7
Glue pot capacity (approximate)	kg	2
Glue pot warm-up time at half load (approximate)	minutes	10



The technical specifications and drawings are non-binding. Some photos may show machines equipped with optional features. Biesse Spa reserves the right to carry out modifications without prior notice.

Incoming sound pressure level at operator station 87.1 dB (A). Outgoing sound pressure level at operator station 84.9 dB (A). Measurement uncertainty K1= background noise correction factor less than 4 dB (A), K3= background ambient correction factor less than 4 dB (A).

The measurement was carried out in compliance with ISO DIS 3746-11202-11204/ISO 7960/prEN 848. Instrumentation: Brüel & Kiaer 2230 noise meter, n.1236417, Class 1 IEC 651 standard. The noise values indicated are emission levels and do not necessarily represent safe operating levels. Although there is a link between emission levels and exposure levels, this cannot be reliably used to establish whether further precautions are necessary or not. The factors which determine the real exposure level to which the workforce is subjected include the duration of exposure, the characteristics of the working environment and other sources of emission, such as the number of machines and other adjacent machining operations. This information allows the machine user to better evaluate the risks and dangers.

CUSTOMER CARE IS WHO WE ARE

SERVICES is a new experience for our customers, to offer not just excellent technology but the added value of an increasingly direct connection with the company, the professionals who work there and the experience they embody.



ADVANCED DIAGNOSTICS

Digital channels for remote interaction online 24/7. Always ready to intervene on-site seven days a week.



A WORLDWIDE NETWORK

39 branch offices, over 300 certified agents, retailers in 120 countries, and spare parts warehouses in America, Europe and the Far East.



SPARE PARTS AVAILABLE IMMEDIATELY

Identification, shipping and delivery of spare parts for every need.




EVOLVED TRAINING OPPORTUNITIES

Lots of on-site, online and classroom training modules for personalised growth.



VALUABLE SERVICES

A wide range of services and software packages to help our customers achieve continuous improvements in performance.



AN EXCELLENT LEVEL OF SERVICE

+550

HIGHLY SPECIALISED
TECHNICIANS AROUND
THE WORLD, READY TO HELP
CUSTOMERS WITH EVERY
NEED

90%

OF MACHINE DOWN CASES WITH RESPONSE TIME UNDER 1 HOUR

+100

EXPERTS IN DIRECT CONTACT THROUGH REMOTE CONNECTIONS AND TELESERVICE

92%

OF SPARE PARTS ORDERS FOR MACHINE DOWNTIME PROCESSED WITHIN 24 HOURS

+50.000

ITEMS IN STOCK IN THE SPARE PARTS WAREHOUSES

+5.000

PREVENTIVE MAINTENANCE VISITS

80%

OF SUPPORT REQUESTS SOLVED ONLINE

96%

OF SPARE PARTS ORDERS DELIVERED IN FULL ON TIME

88%

OF CASES SOLVED WITH THE FIRST ON-SITE VISIT





MADE WITH BIESSE

A NEW EDGEBANDING SYSTEM TO ENSURE QUALITY

Closet America, a leading home and professional closet system manufacturer headquartered in Lanham, Maryland, is proud to be the first company in the United States to incorporate the Biesse AirForce edgebanding system into its production line. "In our efforts to provide our customers with a high-quality, customised closet system along with our top-notch customer service, we were excited to invest in the Biesse AirForce system. Closet Amer-

ica is known for our quality closet design, our superior product and expert installation. Our investment in the Air-Force system, coupled with the use of Rehau's LaserEdge edgebanding material, is another step towards continuously exceeding our customers' expectations". The AirForce system enables companies to exploit the sustainability benefits provided by the excellent range of laser edgebands with invisible glue line. AirForce emits compressed air at


a very high temperature from a special nozzle directly onto the reactive layer of the laser edgeband, thus activating the layer and welding the edgeband to the substrate. Installing the new Stream A together with Air- ForceSystem will result in a product of an exceptional quality, apart from contributing to increasing manufacturing speed".

Skip Labella President of Closet America





THE BIESSE RANGE FOR LINEAR EDGEBANDING







BIESSEGROUP